

- COTTON
- COCUDAKL
- KAPAS
- COTWASOIL

Kedia Stock & Commodities Research Pvt. Ltd.





Cotton Complex

Commodity	Expiry	Open	High	Low	Close	% Change
COTTONCANDY	31-Mar-25	52790.00	53000.00	52790.00	52870.00	0.15
COCHDAKI	17 4 05	0.711.00	0.720.00	0.700.00	0.700.00	0.22
COCUDAKL	17-Apr-25	2,711.00	2,738.00	2,703.00	2,723.00	0.33
COCUDAKL	20-May-25	2,731.00	2,767.00	2,731.00	2,755.00	0.36
KAPAS	30-Apr-25	1,449.00	1,453.50	1,446.50	1,447.00	-0.03
COTWASOIL	20-Mar-25	0.00	0.00	0.00	1,293.60	0.35

International Rates

Commodity	Price	Open	High	Low	% Chg
US COTTON	67.43	67.47	67.80	67.43	0.09
ZCE COTTON	13495.00	13440.00	13540.00	13440.00	0.00
ZCE COTTON YARN	19620.00	19620.00	19620.00	19620.00	0.00


Cottoncandy prices edged up by 0.15% to settle at ₹52,870, supported by supply concerns after the Cotton Association of India (CAI) revised its 2024-25 crop estimate down by 2% to 295.30 lakh bales, reflecting lower yields in central India. This marks a notable drop from last season's 327.45 lakh bales, driven by a 10% decline in cultivation area. The government also trimmed its projection to 294.25 lakh bales, signaling tighter domestic supply. Imports are projected to double to 32 lakh bales for the 2024-25 season, up from 15.20 lakh bales last year, with 22 lakh bales already imported by February-end. Despite stable domestic consumption estimates of 315 lakh bales, exports are forecasted to drop by 40% to 17 lakh bales, contributing to lower closing stocks of 23.49 lakh bales — down from 30.19 lakh bales last season. However, mill buying remains limited due to sufficient existing stocks, capping price surges. Globally, Brazil's cotton production is set to rise 1.6% to 3.7616 million tons, with a 4.8% expansion in planting area, boosting supply prospects. Meanwhile, the U.S. balance sheet saw minimal adjustments, with a slight reduction in domestic mill use and higher ending stocks. Technically, Cottoncandy is under short covering, with open interest down by 2.03% to 241 contracts. Support lies at ₹52,780, with a break potentially testing ₹52,680. Resistance is at ₹52,990, and a push higher could see prices challenge ₹53,100.

Disclaimer: https://tinyurl.com/KediaDisclaimer

kediaadvisory.com











Spot Rates

Commodity	Location	Price	% Chg
29 mm Cotton	राजकोट	25,444.55	-0.12
29 mm Cotton	कादी	25,313.55	-0.24

Open Interest Snapshot

Commodity	Expiry	% Change	% Oi Change	Oi Status
COTTONCANDY	31-Mar-25	0.15	-2.03	Short Covering

Technical Chart



BUY COTTONCANDY MAR @ 52600 SL 52300 TGT 52900-53200. MCX

Trading Levels

Commodity	Expiry	Close	R2	R1	PP	\$1	\$2
COTTONCANDY	31-Mar-25	52870.00	53100.00	52990.00	52890.00	52780.00	52680.00

Disclaimer: https://tinyurl.com/KediaDisclaimer

iaadvisory [6] /kedi









Page No. 3

Spot Rates

Commodity	Location	Price	% Chg
Cotton Seed Oilcake	आकोला	2,743.80	0.27
Cotton Seed Oilcake	कादी	2,757.60	-0.56

Open Interest Snapshot

Commodity	Expiry	% Change	% Oi Change	Oi Status
COCUDAKL	17-Apr-25	0.33	8.70	Fresh Buying
COCUDAKL	20-May-25	0.36	12.83	Fresh Buying

Technical Chart




SELL COCUDAKL APR @ 2735 SL 2760 TGT 2700-2680. NCDEX

Trading Levels

Commodity	Expiry	Close	R2	R1	PP	\$1	\$2
COCUDAKL	17-Apr-25	2,723.00	2756.00	2721.00	2721.00	2704.00	2686.00
COCUDAKL	20-May-25	2,755.00	2787.00	2751.00	2751.00	2735.00	2715.00


Disclaimer: https://tinyurl.com/KediaDisclaimer

Page No. 3













Spot Rates

Commodity	Location	Price	% Chg
Kapas	राजकोट	1,417.75	0.01
Kapas	कादी	1,415.55	-0.72

Open Interest Snapshot

Commodity	Expiry	% Change	% Oi Change	Oi Status
KAPAS	30-Apr-25	-0.03	-0.08	Long Liquidation

Technical Chart



BUY KAPAS APR @ 1445 SL 1435 TGT 1455-1465. NCDEX


Trading Levels

Commodity	Expiry	Close	R2	R1	PP	S 1	\$2
KAPAS	30-Apr-25	1,447.00	1456.00	1452.00	1449.00	1445.00	1442.00

Disclaimer: https://tinyurl.com/KediaDisclaimer

in @kediaadvisory

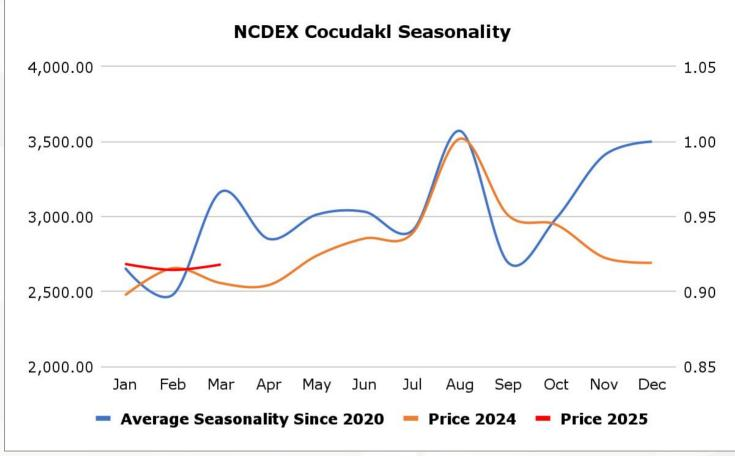


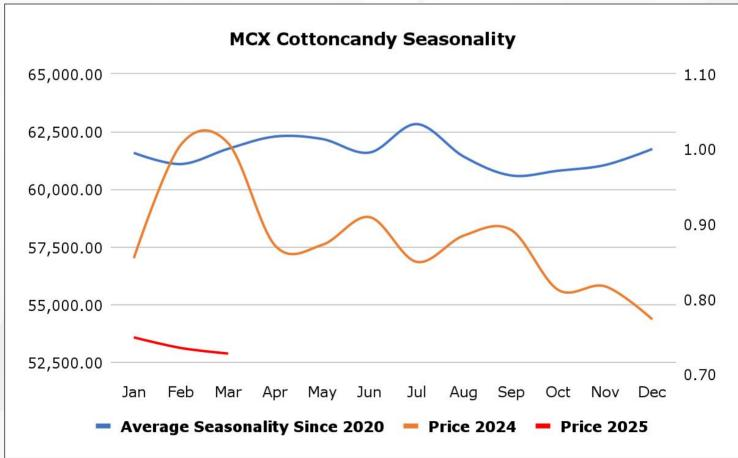




Page No. 3







Disclaimer: https://tinyurl.com/KediaDisclaimer

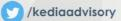
/kediaadvisory


Page No. 4



in @kediaadvisory







This Report is prepared and distributed by Kedia Stocks & Commodities Research Pvt Ltd. Our SEBI REGISTRATION NUMBER - INH000006156. for information purposes only. The recommendations, if any, made herein are expressions of views and/or opinions and should not be deemed or construed to be neither advice for the purpose of purchase or sale through KSCRPL nor any solicitation or offering of any investment /trading opportunity. These information/opinions/ views are not meant to serve as a professional investment guide for the readers. No action is solicited based upon the information provided herein. Recipients of this Report should rely on information/data arising out of their own investigations. Readers are advised to seek independent professional advice and arrive at an informed trading/investment decision before executing any trades or making any investments. This Report has been prepared on the basis of publicly available information, internally developed data and other sources believed by KSCRPL to be reliable. KSCRPL or its directors, employees, affiliates or representatives do not assume any responsibility for or warrant the accuracy, completeness, adequacy and reliability of such information/opinions/ views. While due care has been taken to ensure that the disclosures and opinions given are fair and reasonable, none of the directors, employees, affiliates or representatives of KSCRPL shall be liable for any direct, indirect, special, incidental, consequential, punitive or exemplary damages, including lost profits arising in any way whatsoever from the information/opinions/views contained in this Report. The possession, circulation and/or distribution of this Report may be restricted or regulated in certain jurisdictions by appropriate laws. No action has been or will be taken by KSCRPL in any jurisdiction (other than India), where any action for such purpose (s) is required. Accordingly, this Report shall not be possessed, circulated and/ or distributed in any such country or jurisdiction unless such action is in compliance with all applicable laws and regulations of such country or jurisdiction. KSCRPL requires such a recipient to inform himself about and to observe any restrictions at his own expense, without any liability to KSCRPL. Any dispute arising out of this Report shall be subject to the exclusive jurisdiction of the Courts in India.



KEDIA STOCKS & COMMODITIES RESEARCH PVT LTD

Mumbai, India

SEBI REGISTRATION NUMBER - INHO00006156

For more details, please contact: +91 93234 06035 / 96195 51022

Email: info@kediaadvisory.com

Regd.Off.: 1, 2, 3 & 4, 1st Floor, Tulip Bldg, Flower Valley Complex, Khadakpada Circle, Kalyan-(W), Mumbai-421301